

FOR LEASE

WOODWARDSIDE PLAZA | ROYAL OAK, MICHIGAN



JORDAN JABBORI SENIOR DIRECTOR ANTHONY SESI
VICE PRESIDENT
asesi@cmprealestategroup.com

6476 Orchard Lake Road | Suite A | West Bloomfield | Michigan | 48322

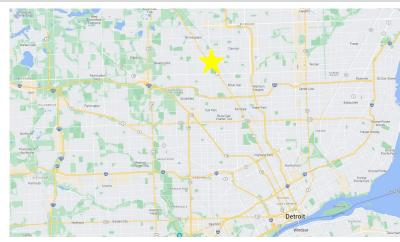
Phone: 248.538.2000 | www.cmprealestategroup.com

PROPERTY SUMMARY



PROPERTY INFORMATION

Property Address	30252 – 30278 Woodward Avenue
City/Township	Royal Oak
Building Size	12,903 SF
Space Available	3,105 SF
Asking Rental Rate	Contact Broker
Estimated NNN's	\$14.56



DEMOGRAPHICS (FIVE-MILE RADIUS)



POPULATION 300,311 PEOPLE



MEDIAN AGE 41.9 YEARS OLD



HOUSEHOLDS 131,237



CONSUMER SPENDING \$4.3 BILLION ANNUALLY



AVG HOUSEHOLD INCOME \$103,859/ANNUALLY



DAYTIME EMPLOYEES 208,744 EMPLOYEES

JOIN









AREA TENANTS & DRAWS



















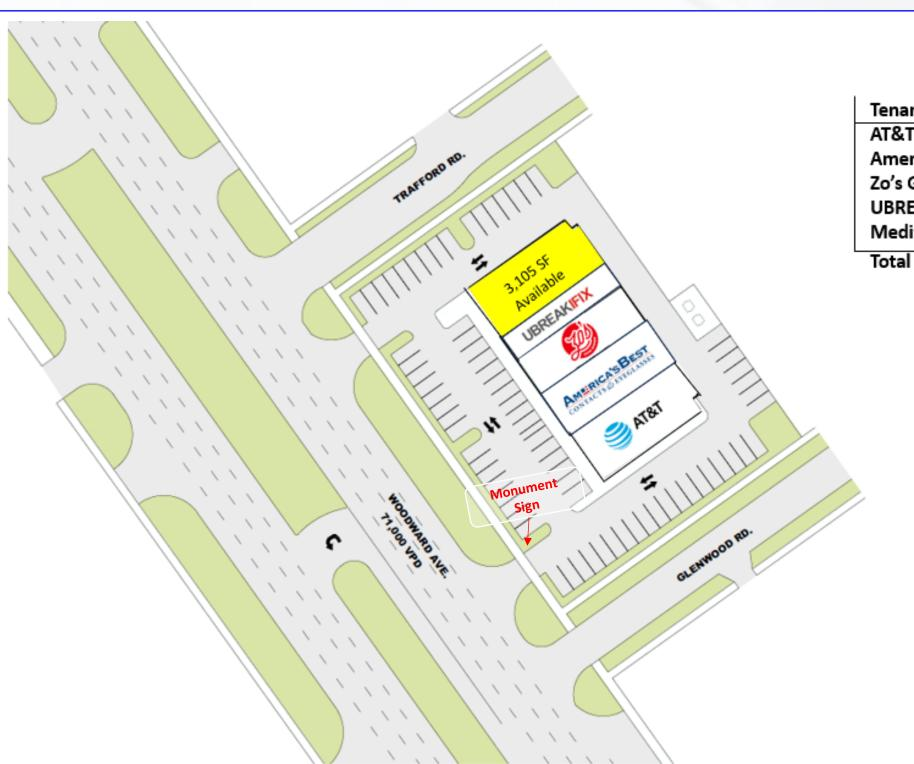




PROPERTY HIGHLIGHTS

- Second-gen restaurant end-cap space available for lease on Woodward Avenue in Royal Oak, Michigan.
 - Along with its high traffic counts (64,000 VPD), the shopping center is
- situated in a densely populated residential area, featuring over 60,000 homes within a 3-mile radius.
 - Woodwardside Plaza is located within close proximity of Beaumont
- Hospital, which has over 1,100 beds and is the largest Beaumont Campus in Michigan.
 - Excellent visibility, accessibility, and self-contained parking along
- Woodward Avenue making this a terrific opportunity for any restaurant user to take advantage of.





Tenant Name	Unit#	SF
AT&T	30254	3,292
America's Best	30262	3,276
Zo's Good Burger	30270	2,000
UBREAKIFIX	30274	1,230
Mediterranean Street	30278	3,105
Total		12,903

30252 WOODWARD AVE ROYAL OAK, MI

SITE PLAN

PICTURES











AERIAL





DEMOGRAPHICS



POPULATION	1 MILE	3 MILE	5 MILE	HOUSEHOLDS	1 MILE	3 N	ЛILE							
0 Population	14,793	130,539	296,338	2010 Households	7,117	59,48	4							
023 Population	15,034	133,205	300,311	2023 Households	7,211	60,621								
028 Population Projection	15,054	133,483	300,637	2028 Household Projection	7,218	60,742								
nnual Growth 2010-2023	0.10%	0.20%	0.10%	Owner Occupied Households	5,114	41,295								
nnual Growth 2023-2028	0.00%	0.00%	0.00%	Renter Occupied Households	2,104	19,447								
Median Age	42.7	41.8	41.9 Avg Household Income	41.8 41.9 Avg Household Income \$100,96	41.8 41.9 Avg Household Income \$100,96	41.8 41.9 Avg Household Income \$100,960	41.8 41.9 Avg Household Income \$100,960	41.8 41.9 Avg Household Income \$100,960	41.8 41.9 Avg Household Income \$100,960	41.8 41.9 Avg Household Income \$100,960	41.8 41.9 Avg Household Income \$100,960	41.8 41.9 Avg Household Income \$100,960	\$107,851	
Bachelor's Degree or Higher	50%	52%	47%	Median Household Income	\$84,490	\$85,187								
POPULATION BY RACE	1 MILE	3 MILE	5 MILE	INCOME	1 MILE	3 MILE								
Vhite	13,157	104,088	203,178	\$25,000 - 50,000	1,259	9,440	•							
llack	927	19,533	68,278	\$50,000 - 75,000	1,122	10,045								
American Indian/Alaskan Native	56	349	855	\$75,000 - 100,000	1,196	9,151								
Asian	552	6,022	20,301	\$100,000 - 125,000	901	7,263								
Hawaiian & Pacific Islander	19	75	122	\$125,000 - 150,000	649	4,871								
wo or More Races	323	3,138	7,579	\$150,000 - 200,000	752	5,793								
ispanic Origin	492	3,650	8,286	\$200,000+	561	6,962								
							-							

DAYTIME POPULATION



	ONE MILE			THREE MILE			FIVE MILE			
DAYTIME EMPLOYMENT	TOTAL EMPLOYEES	TOTAL BUSINESSES	EMPLOYEES PER BUSINESS	TOTAL EMPLOYEES	TOTAL BUSINESSES	EMPLOYEES PER BUSINESS	TOTAL EMPLOYEES	TOTAL BUSINESSES	EMPLOYEES PER BUSINESS	
Service-Producing Industries	14,761	2,488	6	68,886	9,640	7	186,976	22,366	8	
Trade Transportation & Utilities	784	117	7	12,439	1,188	10	36,685	3,042	12	
Information	31	8	4	1,895	160	12	7,138	540	13	
Financial Activities	348	76	5	5,679	897	6	20,046	2,436	8	
Professional & Business Services	422	78	5	8,931	1,369	7	36,952	3,893	9	
Education & Health Services	11,768	2,042	6	23,650	4,446	5	45,923	8,749	5	
Leisure & Hospitality	956	70	14	9,081	655	14	21,672	1,479	15	
Other Services	363	85	4	5,407	830	7	11,561	1,956	6	
Public Administration	89	12	7	1,804	95	19	6,999	271	26	
Goods-Producing Industries	173	39	4	6,186	597	10	21,768	1,693	13	
Natural Resources & Mining	2	1	2	28	8	4	98	23	4	
Construction	87	23	4	2,170	365	6	6,489	874	7	
Manufacturing	84	15	6	3,988	224	18	15,181	796	19	
Total	14,934	2,527	6	75,072	10,237	7	208,744	24,059	9	



EXCLUSIVELY LISTED BY:

JORDAN JABBORI

SENIOR DIRECTOR

jjabbori@cmprealestategroup.com

ANTHONY SESI

VICE PRESIDENT

asesi@cmprealestategroup.com

CONTACT US:



6476 Orchard Lake Road, Suite A West Bloomfield, Michigan 48322



(P): 248.538.2000 (F): 248.538.9905



Email: <u>info@cmprealestategroup.com</u>
Website: www.cmprealestategroup.com

The information contained in this Marketing Package does not purport to provide a complete or fully accurate summary of the Property or any of the documents related thereto, nor does it purport to all inclusive or to contain all the information, which a potential tenant may need or desire. All information contained herein has been secured by sources we believe to be reliable; however, CMP Real Estate Group, LLC ("Broker") has not independently verified any of the information. This Marketing Package prepared by Broker, does not constitute an indication that there has been no change in the Property or the market conditions since the date of preparation of the information herein. Additional information and an opportunity to inspect the Property will be made available to the interested and qualified prospective tenant/purchaser, if available.

Neither Owner nor Broker nor any of there respective officers, Agents or principals has made or will make any representations or warranties, express or implied, as to the accuracy or completeness of this Marketing Package or any of its contents, and no legal commitment or obligation shall arise by reason of the Marketing Package or its contents. Analysis and verification of the information contained in the Marketing Package is solely the responsibility of the prospective tenant/purchaser.

Owner and Broker expressly reserve the right, at their sole discretion, to reject any or all expressions of interest or offers to lease/purchase the Property and/or terminate discussions with any entity at anytime with or without notice. Owner has no legal commitment or obligation to any entity reviewing this Marketing Package or making an offer to lease/purchase the Property unless and until such lease/sale of the Property is approved by Owner in its sole discretion, a written agreement for lease/purchase of the Property unless and until such sale of the Property is approved by Owner in its sole discretion, a written agreement for leased/purchase of the Property has been fully delivered, and approve by Owner, its legal counsel and any conditions to the Owner's obligations thereunder have been satisfied or waived.



RETAIL LEASING
Landlord Representation
& New Project Leasing



TENANT REPRESENTATION
Site Selection &
Negotiations



INVESTMENT SALES

STNL & Multi-Tenant, MultiFamily, Carwashes, etc.



ACQUISITIONS/DISPOSITIONS
Single & Full Portfolio
Transactions



MARKET ANALYSIS


Market Research
& Site Evaluations



NATIONAL RELATIONSHIPS Retailers & Investors across the U.S.



TEAMWORK Innovative Solutions



SHARED DATABASE Retailers & Investors across the U.S.